UPDATE
JUL – SEP 2016

NATIONAL ACCOUNTABILITY BUREAU
ISLAMABAD

QUARTERLY UPDATE NAB OPERATIONS
(Inquiries)
Jul – Sep 2016

Case Profile

Inquiries	Current Period	Year-2016	Till Date
1. Authorized	219	668	7378
2. Finalized	112	294	3386
3. Closed	76	258	3213
4. Under Progress			779

Cases Profile – Category Wise:

Authorized During Current Period

Category	Authorized	%age
Govt Servants	**132**	**60**
Businessmen	**10**	**5**
Others	**77**	**35**
Total:-	***219***	

Disposals During Current Period

Category	Finalized	Closed	Total Completed
Govt. Servants	62	62	124
Businessmen	14	04	18
Others	36	10	46
Total:-	***112***	***76***	***188***

Graphic View – Authorized Inquiries

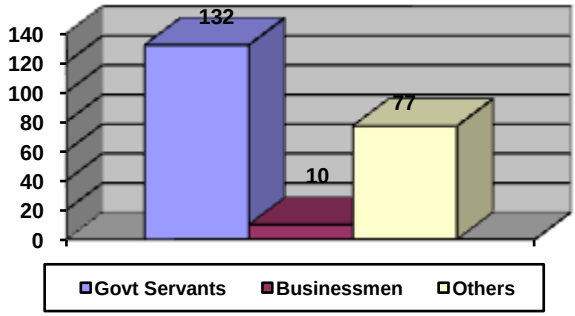

QUARTERLY UPDATE NAB OPERATIONS
(Investigations)
Jul - Sep 2016

Case Profile

Investigations	**Current Period**	**Year-2016**	**Till Date**
1. Authorized	56	254	3613
2. Finalized	63	196	2283
3. Closed	08	37	980
4. Under Progress			350

Cases Profile – Category Wise:

Authorized During Current Period

Category	**Authorized**	**%age**
Govt Servants	**37**	**66**
Businessmen	**06**	**11**
Others	**13**	**23**
Total:-	***56***	

Disposals During Current Period

Category	Finalized	Closed	Total Completed
Govt. Servants	40	04	44
Businessmen	12	01	13
Others	11	03	14
Total:-	***63***	***08***	***71***

Graphic View – Authorized Investigations

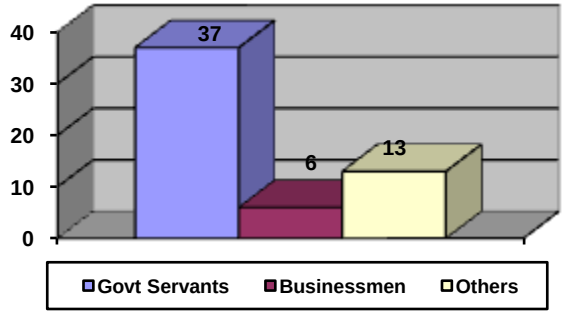

QUARTERLY UPDATE NAB OPERATIONS
(Prosecution)
Jul - Sep 2016

Case Profile

Prosecution	**Current Quarter**	**Year-2016**	**Till Date**
1. Cases Filed in Court u/s 18(g)	67	198	2583
2. Cases Decided	29	112	1738
a. Convicted	24	96	1203
b. Acquitted	03	13	442
c. Withdrawn/Terminated	02	03	93
3. Cases in Progress			845

Cases Profile – Category Wise:

Cases Filed During Current Period

Category	**Cases Filed**	**%age**
Govt Servants	**43**	**64**
Businessmen	**16**	**24**
Others	**08**	**12**
Total:-	***67***	

Disposals During Current Period

Category	Convicted	Acquitted	Withdrawn /Terminated	Total
Govt. Servants	14	01	02	17
Businessmen	05	00	00	05
Others	05	02	00	07
Total:-	***24***	***03***	***02***	***29***
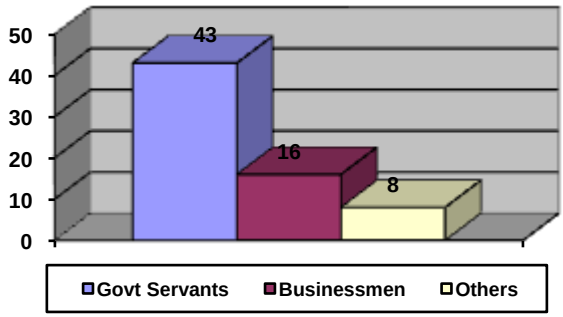
Graphic View – Cases Filed in ACs